

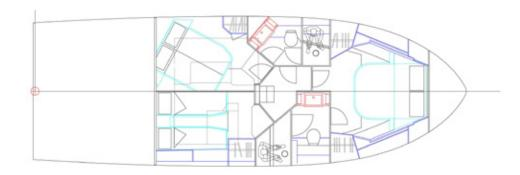




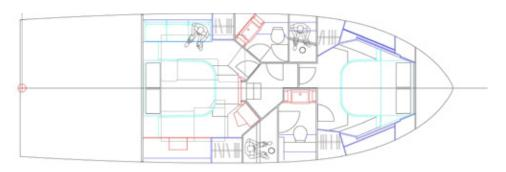
LAYOUT & SPECIFICATIONS

LOA	46.3ft
Hull length	39.3ft
Beam	13.9ft
Weight	26,455 lbs
Draft	2.6ft - 3.7ft
Fuel tank	264 Gal
Water tank	105 Gal
Crew	12

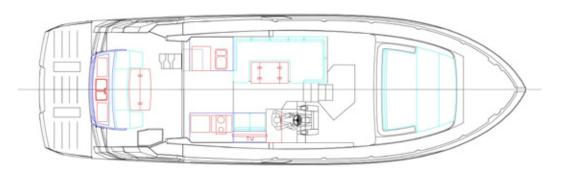




Accommodations 1



Accommodations 2



Main Deck

STANDARD EQUIPMENT

VIP CABIN

Double bed with storage

Main storages

Mirror

Side storages

Ceiling lights and reading lights

Carpet

Windows with opening Hatch with opening

Side curtains 12/230 sockets

MAINDECK/SALOON

Set of furniture

Panoramic sliding door (HT version)

Sofa

Helm steering area High quality carpet

Yacht/engine control equipment

Lighting
Helm seating
Side curtains
Carpet floor
12/230 sockets

GUEST CABIN * (OPTIONAL)

Two beds Storages

Mirror

Eiling lights and reading lights

Carpet
Windows
Side curtains
12/230 sockets

BATHROOM x 2

Sink

Sea toilet

Separate shower area

Mirror Mineral tops Cupboard

Stainless steel railing

Lighting Windows Side curtains 12/230 sockets

OWNER CABIN

Double bed with storage

Sofa Storages Mirror

Ceiling lights and reading lights

Carpet

Windows with openings

Side curtains 12/230 sockets

COCKPIT AREA (OUTSIDE)

Sun seating/sofa

Storages

Outdoor foldable teak table

Cupholders External shower Lighting

Waterproof speakers

Lockable hatch to engine compart-

ment Teak deck 12/230 sockets

GALLEY

Set of kitchen cabinets

Mineral tops

Concealed electrical panel

Electric cooker Stainless steel sink

12V fridge
Lighting
Carpet
12/230 socket

BOW AREA (OUTSIDE)

Sunbed with mattress Hatch with opening Stainless steel rails

Electric windlass with chain

Cupholders

DECK EQUIPMENT

Stainless steel rail Mooring equipment Navigation lights Electric horn

Openable bow hatch

Electric windlass with chain 50m

Water drains
Steps on halfdeck
Steplights
Air intakes
Logos

Swimming platform Fuel, water intakes

Discharger to vacuum pump Sternhatch with hydraulic steering

Wiper set

FUEL SYSTEM

Fuel tank installation

Fuel filters

Fuel level indicators

Valves system

FLYBRIDGE

Yacht/engine control equipment

Sunbed seating

Sunbed Table

Utility storage

Lighting

ENGINE COMPARTMENT

Lighting

Engine cover with lock system

Engine and steering control equip-

ment

Sound isolation Fuel installation Vent installation Batteries

Automatic fire extinguishing sys-

tem

Water installation

PREMIUM FEATURES

Volvo Penta 2 x D6 - 480PS Shaft

TV LED 40" + DVD in Owner Cabin

TV LED 40" + DVD with electric sliding system

Premium HIFI system Bose/Fusion in Saloon Area

AirCondition SystemDiesel Generator 15KVA

Dishwasher 230V

Microwave oven 230V

Washing machine 230V

FLY refigerator 24V

Cockpit/FLY Grill 230V

Icemaker

Bow Thruster

Stern Thruster

Trim Tab System

Hydraulic Swimming Platform

Gangway with lifting option

Stainless Steel Anchor

Joystick for ShaftLine

GPS/ Chartplotter 12" Touch Screen in Helm Area

GPS/ Chartplotter 12" Touch Screen on Flybridge

Radio VHF System

Stern Color Camera

High Glossy Furniture Finish

Radar with GRP postument

Underwater Lights

SpotLight

Antyfouling

Fenders (12pcs)

Cockpit cover/curtains

Bimini on flybridge

Teak floor on Flybridge


Teak floor on Halfdecks

Leather Upholstery in cabins

Wooden floor in Saloon

OTHER OPTIONS AVAILABLE UPON REQUEST

subtotal: **\$1,395,000.000**







www.cobreyyachts.us

Email: sales@cobreyyachts.us | Phone: 305-315-0440 | WhatsApp: 954-355-9204